BC UNIVERSAL ID/OD BENCH COMPARATOR

www.dorseymetrology.com

ORDERING INFORMATION									
PART #	DESCRIPTION	"T" CONFIGURATION		"Y" CONFIGURATION					
		ID RANGE	OD RANGE	ID RANGE	OD RANGE				
BC1	Gaging Fixture with 3 contacts, 3 holders, and .0001" grad. indicator	.75" - 4.44"	.25" - 5.19"	.75" - 5.25"	.25" - 6.00"				
BC1-NI	Same as above, less indicator	.75" - 4.44"	.25" - 5.19"	.75" - 5.25"	.25" - 6.00"				
BC2	Gaging Fixture with 3 contacts, 3 holders, and .0001" grad. indicator	2" - 8.44"	1.5" - 9.19"	2" - 10.00"	1.5" - 10.88"				
BC2-NI	Same as above, less indicator	.75" - 4.44"	1.5" - 9.19"	2" - 10.00"	1.5" - 10.88"				

4:5 RATIO INDICATORS FOR RECOMMENDED USE WITH 3 POINT "Y"CONFIGURATION

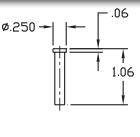
Example: .010 spindle travel is displayed as .008" on indicator

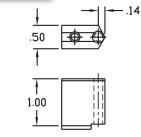


MODEL	2DMR025-01Z	2DMR125-05	2DMR005-002mm	2DMR5-01mm	MT543-312B
Graduation	.0001"	.0005"	0.002mm	0.01mm	Selectable
Total Travel	.020"	.100"	0.4mm	4.0mm	.500"/12mm
Revolutions	2.5 Rev.	2.5 Rev.	2.5 Rev.	5 Rev.	N/A
Travel/Rev.	.008"	.040"	0.16mm	0.8mm	N/A

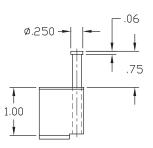


Dorsey Products proudly made in the USA





Part #BCC-GS25 Steel groove contact



Part #BCC-GS25 Shown in contact holder part #2760

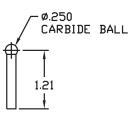
.50

1.00

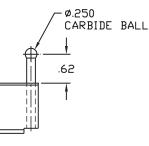
- .16



(1 required)



Part #BCC-CB25 Carbide ball contact



Part #BCC-CB25 Shown in contact holder part #2760

